Need of Conservational Strategies of Medicinal Plants in Kashmir Himalayas

Rayees Afzal Mir, Syed Aasif Hussain Andrabi, Bilques Aashiq, Gousiya Majeed

Department of Agriculture Science, Glocal University, Saharanpur 247 121, Uttar Pradesh, India E-mail: aashiqbilques@gmail.com

Abstract: The present study entitled "need of conservational strategies of medicinal plants" conducted in the year 2019-2010 of the Kashmir Himalayas. World Health Organization has listed over 21000 plant species used around the world for medicinal purpose. In India, about 2500 plant species are being used in native system of medicine. The red data book lists 427 Indian Medicinal plant entries on endangered species, of which 28 are considered extinct, 124 endangered, 81 rare and 34 insufficiently known. The devoted medicinal plants are used by various tribal's and local people to cure different affliction ranging from simple injuries, wounds, cuts, fever, diarrhea, ulcers, swelling, bone fractures, potency, antidote, skin care, night blindness, toothache, asthma, cough & cold. Medicinal plants occupy a essential precinct of health care system in India and represent a major national resource. Hence, there is an massive need for conservation of diversity of medicinal plant wealth for the present and fore coming generations, by adapting the suitable strategy with most pertinent method of conservation.

Introduction:

The process of driving drugs is not new. Over the centuries peoples have depended on the surrounding plant diversity for the treatment of various ailments. It is a well-known fact that Traditional Systems of medicines always played important role in meeting the global healthcare needs. In recent years, the herbal medicine is gaining wide currency and acceptability and the documentation of valuable indigenous knowledge about medicinal plant species is assuming urgent priority (Anim *et al.*, 2012), due to the recent controversies of illegal Bio-piracy. The primordial knowledge about the use of valuable medicinal plants in the Kashmir Himalaya when authenticate by various scientific incites provides aggregate models of sustainable development that are suitable for all. The Kashmir Himalayas, often referred to as terrestrial paradise on earth, is located at the north-western tip of the Himalayan biodiversity hot spot. The region supports a rich and glorious biodiversity of great scientific interest and promising economic benefits owing to its topographic variations to stretch from valley floor.

Medicinal plants are widely used in non-industrialized societies, mainly because they are readily available and cheaper than modern medicines. In many countries, there is little regulation of traditional medicine, but the World Health Organization coordinates a network to encourage safe and rational usage. Medicinal plants face both general threats, such as climate change and habitat destruction, and the specific threat of over-collection to meet market demand. The unique

diversity of medicinal plants is a treasure of the planet Earth. The medicinal species have received that live in natural areas increasing scientific and commercial attention in recent years.

Material and methods:

Study area:

The Pir Panjal Range is a group of mountains with largest range in the lower Himalayas. It runs in the Inner Himalayas from east-southeast (ESE) to west- northwest (WNW) across the Indian states of Himachal Pradesh and Jammu and Kashmir and Pakistan occupied Kashmir where the average elevation varies from 1,400 m to 4,100 m. Pir Panjal separate itself from the Himalayas near the bank of Sutlej river and forms a divide between the Rivers Beas and Ravi on one side and the Chenab on the other. In this range, the famous Murree and Galliat mountains are also located. The Banihal pass is a mountain across the Pir Panjal range at 2,832 m and lies at the head of the Vitasta River at the southern end of the Kashmir valley. Banihal pass of Jammu region connects Qazigund area of Kashmir.

In depth baseline survey:

A rapid rural survey will be conducted in the rural and far-flung areas Baramulla and Ganderbal district selected for the survey because they are laboriously dependent on the traditional health care system, hakims and families were involved in the interviews in order to document their knowledge about traditional health care. The people living in some areas of the district Baramulla and Ganderbal are also economically dependent on medicinal plants.

Strategies for conservation of medicinal plants:

- The conservation of the wild medicinal plants or any other such threatened species can be handled by scientific techniques as well as social actions.
- There are fundamentally two scientific techniques of conservation of genetic diversity of these plants.
- 2. *In-situ* conservation
- 3. Ex-situ conservation

Conservation of medicinal plants: Strategies

In-situ conservation

- > Conservation of a given species in its natural domain or in the area where it grows naturally is known as in-situ conservation.
- > It includes Gene bank / Gene sanction, Biosphere reserves, national parks, sacred sites, Sacred grooves etc.
- ➤ It is only in nature that plant diversity at the genetic, species and ecosystem level can be preserve on long-term basis
- ➤ It is necessary to conserve in distinct, representative bio-geographic zones inter and intraspecific genetic divergence.

It is cost-effective way of protecting the existing biological and genetic diversity is the 'in-situ' or on the site conservation wherein a wild species or stock of a biological community is protected and preserved in its natural habitat. The prospect of such a 'eco-centric', rather than a species centered approach is that it should prevent species from becoming endangered by human

activities and lower the need for human interference to prevent untimely extinctions. Establishment of biosphere reserves, national parks, wild life sanctuaries, sacred groves and other protected areas forms examples of 'in-situ' methods of conservation. The idea of establishing protected area network has taken a central place in all policy decision process related to biodiversity conservation at national, international and global level..

SACRED GROVES:

Sacred groves are small or large patches of vegetation protected on the basis of cultural and traditional practices on the religious background.

Outlines for in-situ management

Ex-Situ Conservation:

Conservation of medicinal plants can be accomplished by the ex-situ i.e. outside natural habitat by cultivating and maintaining plants in botanic gardens parks, other suitable sites, and through long term protection of plant prop gules in gene banks (seed bank, pollen bank, DNA libraries, etc.) and in plant tissue culture depository and by cryopreservation).

Botanical gardens can play a key role in ex-situ conservation of plants, especially those facing close threat of extinction. Several gardens in the world are oriented in cultivation and study of medicinal plants, while some contain a special medicinal plant garden or maintain special collection of medicinal plants.

India has a network of about 140 botanical gardens which include 33 botanical garden attached to 33 universities botany departments. But hardly 30 botanical gardens have any active programme on conservation. Tropical Botanical Gardens & Research Institute (TGBRI), located in a degraded forest region of Western Ghats Mountains in Kerala has an excellent example in ex-situ conservation of plant diversity in India. The field gene bank programme launched by TBGRI from 1992-1999 is now well approved as a very effective method of conservation of medicinal and aromatic plant genetic resources. This field gene bank of medicinal plants at TBGRI, Thiruvananthapuram is essentially a blend of the ex-situ and in-situ situations [3].

To Conserve Populations of Medicinal Plant Species Ex-Situ:

- The primary function of this is as an insurance policy. But it also has the advantage that it is usually easier to supply plant material for propagation, for re-introduction, for agronomic improvement, for research and for education purposes from *ex situ* collections than from *in situ* reserves.
- The disadvantages of *ex situ* conservation are that the sample of the species conserved *ex situ* may represent a limited range of genetic variation than that which occurs in the wild.
- > Species conserved through *ex situ* can also suffer genetic erosion and depend on continued human care. On this basis, *ex situ* conservation must not replace, but should **complement**, *in situ* **conservation**.

Ethno-medicinal plant gardens:

There should be creation of a network of regional and sub-regional ethno-medicinal plant gardens which should contain succession of all the medicinal plants known to the various ethnic communities in different regions of India.

This chain of gardens will act as regional repositories of our cultural and ethno medicinal history and realize the living traditions of our society's knowledge of medicinal plants.

Gene banks:

Gene banks are a type of bio repository that preserves genetic material. For plants, this is done by in vitro storage, freezing cutting from the plants, or stocking the seeds.

The preventative principles would suggest that an immediate and country-wide exercise be taken up to place seeds of wild medicinal plants with a first priority to known Red listed species and endemic species.

Community based enterprises:

• A strong case exists for promotion of community level enterprises for value addition to medicinal plants through simple, on site techniques like drying, cleaning, crushing, powdering, grading, packaging etc.

Results:

During the survey a brief set of information including botanical name, family, local name, habitat, part used and conservation status of medicinal plants used by the inhabitants of Kashmir are given below. A sum of 47 species (45 herbs, 1 shrub, and 1 tree) of medicinal plants representing 31 families was recorded. Asteraceae (9 spp.), Apiaceae (2 spp.), Lamiaceae (4 spp.), Araceae (5 spp.), Ranunculaceae (2 spp.), Primulaceae (2 spp.), Polygonaceae, Borginaceae, Papaveraceae, Asparagaceae, Discoraceae, Betulaceae, Rubaceae, Adiantaceae, Filinaceae, Saxifragaceae, Bracecaceae, Solinaceae, Iridaceace, Liliceae, Amranthaceae, Utricaceae, Fabaceae, Rececaceae, Portulaceae(1 each spp.). Analysis of utilization pattern of these species indicates that the whole plant (28 spp.), root stock (14 spp.), leaves (6 spp.), flower (4 spp.), seeds (3 spp.), rhizome (1 spp.), stem (1 spp.), bark (1 spp.) have been used to cure diseases. In some diseases, plant parts are used in combination.

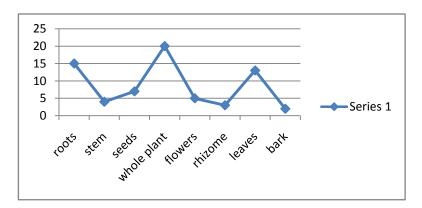


Fig. 4:Utilization pattern of plant parts for the treatment of various diseases.

During 2019-2020, the ethno medicinally important sites particularly in district Bandipora and Baramulla were selected for the study. The areas/sites were visited regularly for one year with special emphasis of collection/ extraction and mainly conservation of medicinal plants during April to November. Professional herbalists (Hakeem's), occasional practioners and experienced established prescribers and also local peoples were undertaken, and interviewed with them. To avoid inaccurate identification, knowledgeable persons and herbalists were taken to conform the plant samples and their utilization by local people keeping some parameters in to consideration, personal observation including range of extent, area of occupancy, exploitation level, plant

availability, habitat alternation, and mainly conservation efforts, plant part collection technique, threats (pollution, urbanization, lack of awareness, deforestation, etc.) were also made in the field. Based on the above, these species were categorized into critically endangered (CR), Endangered (EN), Vulnerable (VU), and Rare(R), according to our survey. The plants which did not fall in these categories were considered as 'Secure'(S) in the study area.

Critically endangered (CR): Specie is one that has been categorized by the International Union For conservation of Nature (IUCN) as facing an extremely high risk of extinction in the wild.

Endangered species (EN): is specie that is very likely to become extinct in the near future, either worldwide or in a particular region.

Rare(R): Rare plants may be scarce because the total population of the species may have just a few individuals, or be restricted to a narrow geographical range, or both. Some rare plants occur sparely over a broad area. Other rare plants have many individuals, but these are crowded into a tiny area.

Vulnerable (V): specie is specie which has been categorized by the International Union For Conservation of Nature as likely to become endangered unless the circumstances that are threatening its survival and reproduction improve. Vulnerability is mainly caused by habitat loss or destruction of these species home.

We also discuss with local peoples, Hakeem's and with the knowledgeable peoples in the study area what are the reasons of present conservation status of these medicinal plants. And we see there are various anthropogenic as well as natural threats. We have recorded 11 different types of threats operative to medicinal plants in the study area. Which includes: over grazing, grass cutting, landslides, soil erosion, constructional activities, floods/flash floods, over exploitation/over harvesting, conversion of forest and grass lands into agricultural land/land use changes, alien species invasion and trade. These medicinal plants species are also overharvested legally or illegally from wild for local use, examples are Rheum webbianum, arnebia benthamii etc.

In addition to 11 threats that is over-grazing, grass cutting, landslides/soil erosion, constructional activities /unplanned development, floods/flash floods, over exploitation/overharvesting, cement factory dust, mining/stone quarrying, conversion of forests and grasslands into agricultural land/land use changes, alien species invasion, huge tourist influx operative in kashmir Himalayas the intensive field survey carried out during the present study revealed that 2 more threats, namely smuggling/illegal trade and unregulated research work. The locals extract some plant species at the time of flowering, when we interacted with these peoples and asked them, why are u digging whole herb and particularly at flowering stage? They told us that the contractor has instructed us to do it like this. The extraction of whole plant and that too at the time of flowering is disastrous for existence of these plant species because by doing so both the vegetative as well as sexual propagules are not left in their natural habitats which results into drastic decrease in their natural population rather than cause of vanishing of these plant species from their natural habitats.

Table 1: List of critically endangered medicinal plants used in traditional health care by inhabitants in the study area.

S. NO	Botanical Name	Local Name	Family	Habitat	Part Used	Status	Used for	Source
1	Angelica	Chore	Apiaceae	Herb	Root	CR	Root powder is applied over aching teeth. Also used for stomach ache.	Z .A Wani et al.(2016)
	Glauca edgew						Tilso used for stomach dene.	ui.(2010)
2	Saussurea lappa C.B	Kuth	Asteraceae	Herb	Root	CR	Root paste used for toothache, jaundice, snake bite and skin disease.	U. Amara et al.(2017)
	Clarke							
3	Saussurea sacra edgew	Jogipadshah	Asteraceae	Herb	Whole plant,	CR	Pimples ,acne, boil, rheumatis.	Zakir hussain et al.(2018)
					Root			
5	Arnebia benthamii	Kahzaban	Borginaceae	Herb	Leaves, roots, flowers	CR	Leaves and flower tops the herb form an important ingredient of 'SHARBAT', to cure jaundice, palpitation of heart, cough, cold, chronic constipation, fever and a good blood purifier. Decoction is also given to ladies after child birth to keep healthy and strength their bones. Roots after crushing are applied as poultice over wounds.	
6	Rheum emodi	Pumba chalam	Polygonaceae	Herb	Root stock,	CR	Leaves are used as vegetables. Rhizome is dried completely and ground to make powder. Powder is sprinkled on ulcers,	

					rhizome		burns and non-healing wounds for quick healing.			
9	Mecanopsis aculeta royle	Patharmaway	Papaveraceae	Herb	Whole plant	CR	Broken bones, inflammation fractures and pain in the upper bodily regions.	Bilal beigh (2014	et	

Table 2.: List of endangered medicinal plants used in traditional health care by inhabitants in the study area:

S.	Botanical	Local Name	Family	Habitat	Part	Status	Used for	Source
No	Name				Used			
1	Jurinea macrocephala	Dhoop	Asteraceae	Herb	Whole plant,	EN	Used as incense, stimulant, given in colic, in fever after child birth.	Zakir hussain et al.(2018)
	(royale)				Root			
	Clarke							
2	Artemisia absinthium	Teethwan	Asteraceae	Herb	Whole plant	EN	Abdominal pain, Chronic fever.	A.R Malik et al. (2016)
3	Artemisia moorcroftiana	Jangli teethwan	Asteraceae	Herb	Whole plant	EN	Abdominal pain, vermicide, high fever.	A.R Malik et al.(2016)
4	Foeniculum vulgare	Jangli bodian	Apiaceae	Herb	Seeds	EN	Disease of chest, swelling of testicles, falling of hair, sores, headache.	A.R Malik et al.(2016)

5	Thymus serpyllum	Jangli javind	Lamiaceae	Herb	Whole plant	EN	Skin infection, stomach ache, weak vision, antiseptic, carminative cooling effect.	A.R Malik al (2016)	et
6	Asperagys recemosus	Satavar	Asparagaceae	Herb	Root	EN	Constipation, stomach spasms, stomach ulcers, anxiety, diarrhea, bronchitis, tuberculosis, diabetes.	Thenmozhi et al.(2018)	
8	Dioscorea deltoidea	Kraeth	Discoreceae	Herb	Rhizome	EN	Digestive orders, sore of throat, diarrhea, irritability, abdominal pain, wounds, burns, anemia.	Z.A Wani al.(2016)	et
9	Euphoebia wallichii	Guri-dud	Euphorbiaceae	Herb	Stem leaves	EN	Breathing disorders, , tumors, mucus in nose and throat.	Z.A Wani al.(2016.)	et
10	Androsace rotundifolia	Uzmposh	Primulaceae	Herb	Rhizome	EN	Malarial fever, jaundice, mouth ulcers.	Z.A Wani al.(2016)	et
11	Betulautilis	Bhuz	Betulaceae	Tree	Bark	EN	Antiseptic, carminative, wounds, burns.	Zaki al.,(2011)	et

 Table 3: List of vulnerable medicinal plants present in the study area :

S. No	Botanical Name	Local Name	Family	Habitat	Part Used	Status	Used for	Source
1	Acorus calamus	Via	Araceae	Herb	Root stock	VU	Stomach pain, diarrhea, fever, liver and kidney trouble, insecticide.	A.R Malik et al. (2016)

2	Adiantum capillus-veneris	Geutheer	Adiantaceae	Herb	Whole plant	VU	Expectorant, hair tonic, stomach pain.	A.R Malik et al. (2016)
3	Ajuga bracteosa	Jain-I – adam	Lamiaceae	Herb	Whole plant	VU	Blood purifier, fever, rheumatism, hair tonic, wounds.	A.R Malik et al.(2016)
4	Aquilegia vulgaris	Dadue jaid	Ranunculaceae	Herb	Whole plant	VU	Gallbladder disorder, intestinal problem, rashes.	A.R Malik et al.(2016)
5	Asplenium falcatum	Dade	Filicinae	Herb	Whole plant	VU	Burn, expectorant, headache, sterility in women.	Res. J.Med. plant,(2011)
6	Bergenia ligulate	Zakhmi hayat	Saxifragaceae	Herb	Root stock	VU	Wounds, internal injury, acidity, cough, fever, headache.	A.R Malik et al. (2016)
7	Cardamine macrophylla	Pahal laish	Brassicaceae	Herb	Whole plant	VU	High fever, vermicide, diuretic asthma, tumor, fertility in women.	A.R Malik et al.(2016)
8	Datura stramonium	Datur	Solanaceae	Herb	Whole plant	VU	Intoxicating, asthma, teeth ache, loss of hair, dandruff, antiseptic.	A.R Malik et al. (2016)
9	Rumex acetosa	Abijie	Polygonaceae	Herb	Whole plant	VU	Chest involvement, astringent and hardness of muscle, asthma and skin disease.	A.R Malik et al. (2016)
10	Paeonia emodi	Kukli pot	Papsveraceae	Shrub	Roots	VU	Hypertension, palpitation, asthma, bilious obstruction.	Gh Mohd Mir et al. (2014)
11	Nepeta raphanorhiza	Vangogil	Lamiaceae	Herb	Whole plant	VU	Fever, cold, flue, headache, diarrhea, flatulence.	A.R Malik et al (2016)

1574

12 Rubia Rubes rubiaceae Herb Roots VU Wound, antiviral, food colorant. Arun M Gurav cordifolia et al. (2017)

Table 4: List of Rare medicinal plants present in the study area:

S.	Botanical	Local	Family	Habitat	Part	Status	Used for	Source
NO	Name	Name			Used			
1	Iris nepalensis wall ex lindle	Mazar – mund	Iridaceae	Herb	Rhizome	R	Hasub (frequent diarrhea in children), abdominal pain.	A.R Malik et al (2016)
2	Allium stoliczka	Schothach	Liliaceae	Herb	Whole plant	R	Hepatitis B, abdominal gas, stomach pain, hypertension, and hypotension.	A.R Malik et al. (2016)
3	Amaranthus caudatus	Leesa	Amaranthaceae	Herb	Whole plant	R	Expectorant, high fever.	A.R Malik et al.et al (2016)
4	Anagallis aravensis	Chaire seban	Primulaceae	Herb	Whole plant	R	Allergy, killing of lice.	A.R Malik et al.(2016)
5	Arisaema jacquemontii	Hapat makhe	Araceae	Herb	Root stock	R	Boils	A.R Malik et al. (2016)
6	Cichorium intybus	Saze hand	Asteraceae	Herb	Whole plant	R	Rheumatic pain, high fever, internal ulcer, stomach disease, blood purifier.	A.R Malik et al. (2016)

7	Utrica dioica	Soi	Urticaceae	Herb	Whole plant	R	Fever, fractures, stomach pain, wounds, skin infection, paralyzed limbs, nose bleeding.	A.R Malik et al(2016)
8	Teraxacum officinale	Madan hand	Asteraceae	Herb	Whole plant	R	Chronic cough, asthma, infection, abdominal swelling, stomach cramps, acidity, urine irritation.	A.R Malik et al. (2016)
9	Glycyrrhiza glabra	Shanger	Fabaceae	Herb	Root	R	Respiratory disorders, epilepsy, fever, sexual debility, paralysis.	Gh Mohd Mir et al.(2014)
10	Matricaris chamomilla	Fake gasse	Asteraceae	Herb	Flower	R	Cough, bronchitis, fever, cold, inflammation, infection, burns.	A.R Malik et al. (2016)
11	Sambaucus wightiana	Hapat fal	Caprifoliaceae	Herb	Root, leaves.	R	Expectorant, diuretic, chest congestion.	A.R Malik et al. (2016)
12	Prunella vulgaris	Kalwauth	Lamiaceae	Herb	Flower	R	High inflammation, protect against cancer, prevent diabetes.	Res.J.Med. Plant,(2011)
13	Arisaems jacquemontii	Hapat brand	Araceae	Herb	Whole plant	R	Boils	A.R Malik et al.(2016)
14	Origanum vulgare L.	Baber	Lamiaceae	Herb	Whole plant ,seeds.	R	Promote menstrual flow. For cooling effect, diuretic, fever.	A.R malik et al. (2016)
15	Portulaca oleracea Linn.	Nunner	Portulaceae	Herb	Whole plant	R	Ulcer, liver, heart , kidney and bladder diseases.	Z.A Wani at el.(2016)

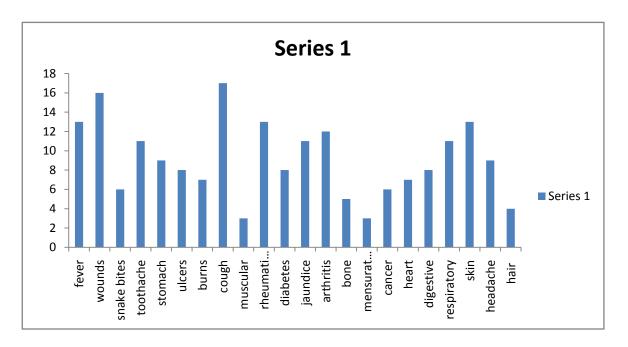


Fig. 5: Frequency of plant species used for treatment of various diseases

The question based survey on perception of local peoples indicates that the availability of medicinal plants has decreased over the past 20 years. Most plants that were available near a village are now confined to the forest ecosystem and alpine meadows. At present poor peoples in the region collect plants from the wild in order to complement their income and for treatment of various diseases. Due to continue collection and increasing market demand, numerous plant species are under threat and need immediate conservation.

Conservation implications:

Despite the large scale cultivation of *Angelica glauca*, and *S.costa* in other states of India, there are no programs for the cultivation in Jammu and Kashmir. The conservation efforts have remained confined to small scale ex- situ measures and maintenance of these threatened medicinal plants in forest department nurseries and botanical gardens of research institutions without any proper multiplication and reintroduction agenda.

One of the basic steps for the conservation is that through surveying is needed across the predicted areas of distribution to determine the current status of wild subpopulations and get the appropriate population data. This will also ascertain the area where the species were reported earlier and now eradicated. Mass propagation of the species is required followed by reintroduction to suitable habitats so that the viable populations of the species can be maintained. For in-situ conservation of the species, regular monitoring of the habitats and their complete protection is advisable. These species may also be introduced in cultivation by given facilities and incentives to farmers to provide socio-economic benefits along with the conservation goals.

Mass awareness campaign to discourse people for unsustainable collection needs to be launched and conservation capacity building programs should be started. For long term conservation goals, establishing cooperation between forest departments, research institutions, nongovernmental and other governmental organizations is strongly needed. Moreover, strict implications of the rules and regulations are also required.

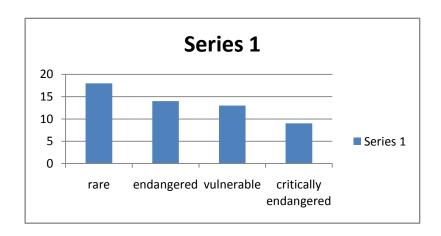


Fig. 6: Number of medicinal plants in different threat categories according to present survey.

Conclusion:

On the basis of this survey, it was not possible to extend our findings to the whole Kashmir Himalayas. Given various obstacles to the conservation of these threatened medicinal plants and very little efforts thus far from the government and local institutions there is an urgent need for an effective and long-term conservation programs in these high altitude ecosystems. Demand of medicinal plants is increasing day by day due to rich capacity for treatment of certain disorders and also their less or no side effect. And also conservation of critically endangered and endangered medicinal crops can be treated as an alternative income generating activities. By doing so, we will not only be able to conserve the precious wealth of medicinal plants but also we will achieve the goal of conserving critically endangered, endangered, vulnerable and rare species, which are threatened, and at the verge of extinction. In this regard in Kashmir government has taken some important steps in conservation of these highly threatened medicinal plants, like nurseries, forest research institutions, botanical gardens etc.

References

- 1. Anim AK, Laar C, Osei J, et al. 2012. Trace metals quality of some herbal medicines sold in Accra, Ghana. Proceedings of the International Academy of Ecology and Environmental Sciences, 2(2): 111-117.
- 2. Amin E.L., Mohammed Rayah E.L., (1993). On some Medicinal plants of the Sudan. Glimpses in plant Research Vol. No. X Pp.139-146. Today Tomorrow's printers and publishers. New Delhi.

- 3. Abdurahman E.M., Rai P.P., Andu B., (1993). Some Folk Remedies of the Northern Nigeria Diarrhoea, Dysentery and EPILEPSY. Glimpses in plant Research Vol. No. X. Pp.55-58.Today and Tomorrow's printers and publishers. New Delhi.
- 4. Bradeley C. Bannet (1992). Plants and peoples of the Amazonian rainforests: the role of ethno botany in sustainable development. Biosciences 42(8):599-607
- 5. Bodeker, G. 2002. Medicinal plants: towards sustainability and security, Discussion paper for
- 6. MED PL A N T. Av a i l a b l e a t w e b s i t e http://source.bellanet.org/medplant/docs/ssong/ MEDPLANT_Discussion_Paper1.Do
- 7. Berhanemeskel Weldegerima (2009), Review on the importance of documenting ethno pharmacological information on medicinal plants, African Journal of Pharmacy and Pharmacology Vol. 3(9). Pp. 400-403.
- 8. Bye, R.A.,Jr (1986) Ethnoecology of the tarahuma of Chihuahua, maxico.and maxico market plants. Econ Bot 40,104-124.
- 9. Baig BA, Ramamoorthy D and Bhat TA. Threatened medicinal plants of Menwarsar Pahalgam Kashmir Himalayas Distribution pattern and current conservation status. Proceedings of the International Academy of Ecology and Environmental Sciences. 2013;3:25-35
- 10. Chandra Prakash Kala, Pitamber Prasad Dhyani, and Bikram Singh Sajwan (2006) Developing the medicinal plants sector in northern India: challenges and opportunities Ethnobiol Ethnomed. 2006; 2: 32.
- 11. Gupta, A., Vats, S.K. and Lal, B. 1998. Curr. Sci., 74: 555- 56.
- 12. Hocking, G.M. Pakistan medicinal plants 1. Plant Food Hum Nutr 5, 145-153 (1958). http://doi.org/10.1007/BF01099867.
- 13. Heywood, V.H. 1992. Critical factors affecting the redistribution of plant species and their establishment in new environment. In: the environmental implications of global change. IUCN Gen. Assam. Workshop Pap,(ed, IUCN), pp,15-20,-IUCN, cambridge and gland.
- 14. IUCN Species Survival Commission Medicinal Plant Specialist Group. 2007. Why Conserve and Manage Medicinal Plants? Web resource: www.iucn.org/themes/ssc/sgs/mpsg/main/Why.html.
- 15. Jason Holley and Kiran Cherla (2008), The Medicinal Plants Sector in India: A Review, Bookwell, 24/4800, Ansari Road, Darya Ganj, New Delhi-110 002 India
- 16. Jeyaram K., and Prasad M.N.V., (2006) Drosera indica L and D.Burmanii vahl. Medicinally important insectivorous plants in Andra pradesh-regional threats and conservation. Current science Vol.91, No.7.10 October Pp.943-946.
- 17. Kazmi, M.A. & I.A. Siddiqui.1953. Medicinal plants of Astore and upper Gurraiz valley. Pakistan Journal of Plant Sciences 1:217-223
- 18. Kala CP.2007. local preference of ethno botanical species in the Indian Himalaya: implication for environmental conservation. Curr Sci.93:12-25
- 19. Kala CP. Medicinal Plants of the high altitude cold desert in India diversity distribution
 - a. and traditional uses. International Journal of Biodiversity Science and Management.
 - b. 2006b;2:43- 56.
- 20. Khan ZS, Khuroo AA and Dar GH. Ethnomedicinal survey of Uri Kashmir Himalaya. Indian

- a. Journal of Traditional Knowledge. 2004;3(4):351-7.
- 21. Lone PA and Bhardwaj AK. Ethnomedicinal uses of certain locally available plants
 - a. of Bandipora district of Jammu & Kashmir India. International Journal of
 - b. Medicinal and Aromatic Plants. 2013;3(4):470-85.
- 22. Mukherjee, D. 2009. Current status, distribution and ethno-medicinal values of medicinal plant in hilly regions of Darjeeling district of West Bengal. *J. Crop Weed*, **5**: 314-19.
- 23. Manoj kumar sarcar, Aaruna basu sarcar. Status, botanical description, natural distribution zone propagation practices and conservation efforts of hildegardia populifolia (Robx) schott and endl-threatened tree. Indian forester 128(7),757-770,2002.
- 24. Mir MY. Ethno medicinal survey of plants from Kupwara j & k India. International Journal of
 - a. Traditional and Herbal Medicine. 2013;1:181-189.
- 25. Marinelli, J. (ed). (2005). Plant: The Ultimate Visual Reference to Plants and Flowers of the World. New York: DK Publishing, Inc.
- 26. Malik, A. R., Siddique, M.A.A., Sofi, P.A. and Butola, J. S. 2011. Ethno medicinal practices and conservation status of medicinal plants of North Western Himalayas. *Research Journal of Medicinal Plants*, 5: 515-530.
- 27. Manoj kumar sarcar, Aaruna basu sarcar. status, botanical Indian forester 128(7),757-770,2002
- 28. Nautiyal S,Rao KS, Maikuri RK, Semwal RL, Saxena KG. 2005. Traditional knowledge related to medicinal and aromatic plants in tribal societies in a part of Himalayas. J Med Aromat plant Sci. 74:157-163.S
- 29. Gbadebo J. Osemeobo's(1992)sep. religious practices and biotic conservation in Nigeria: conflict or compromise. Geo journal 27, 331-338.
- 30. Prabhakar Joshi (1993). Tribal Remedies Against snake -Bites and Scorpion stings in Rajesthan, Glimpses in plant Research Vol. No. X. Today Tomorrow's printers and publishers. New Delhi
- 31. Prasad L.V. (2002): In: Indian System of Medicine and Homoeopathy Traditional Medicine in Asia. Chaudhury Ranjit
- 32. Phondani PC, Maikuri RK, Kala CP. 2010.ethnoveterinary use of medicinal plants among traditional herbal healers in Alaknanda catchment of uttrakhand, India. Afr J Tradit Compliment Altern Med. 7:195-206.
- 33. Phartyal, S. S., Thapliyal, R. C., Koedam, N. and Godefroid, S. 2002. *Ex situ* conservation of rare and valuable forest tree species through seed- gene bank. *Curr. Sci.*, **83**: 1351-57.
- 34. Roy, Rafei Uton Muchatar., editors. New Delhi: WHO- Regional Office for South East Asia; pp. 283-286.
- 35. Rands, M.R.W., Adams, W.M., Bennun, L. 2010. Biodiversity conservation: challenges beyond 2010. *Sci.*, **329**:1298–03.
- 36. Singh V.K. and Ghouse A.K.M. (1993).Plantation of medicinal plants is the Need of the day in India. Glimpses in plant Research Vol. No. X Pp.203-2007.Today and Tomorrow's printers and publishers. New Delhi.
- 37. Samant SS, Dhar U and Palni LMS. Medicinal Plants of Indian Himalaya Diversity Distribution
- 38. Potential Values. Gyanodaya Prakashan Nainital. 1998

- 39. Singh V.K. (1993). Selected Indian Folk Medicinal climbs and their Relevance in primary Health care programmer. Glimpses in plant Research Vol. No. X Pp.139-149. Today Tomorrow's printers and publishers. New Delhi
- 40. Singh, J.S., Singh, S.P. and Gupta, S.R. 2006. *Ecology, Environment and Resource Conservation*Anamaya Publishers, New Delhi, India.
- 41. Tripathi, M. 2008. Tissue culture technology and transgenic biology A boon or bane? *Curr.* **94**: 7-8.
- 42. Tandon, P., Kumaria, S. and Nongrum, L. 2009. Conservation and management of Plant genetic resources of Northeast India. *Indian J. Traditional Knowledge*, **8**: 29-34.
- 43. Vinay Tandon (2006). Conservation of Medicinal Plants. Kurukshetra Vol.No.S4.No4.Pp 11-13.
- 44. Vivienne L. Williams; T. F. Witkowski ;Kevin Balkwill (2007), Volume and financial value of species traded in the medicinal plant markets of Gauteng, South Africa, International Journal of Sustainable Development & World Ecology, Volume 14, Issue 6, p..1
- 45. Zabta Khan Shinwari and Syed Shahinshah Gilani, (2003) Sustainable harvest of medicinal plants at Bulashbar Nullah, Astore (Northern Pakistan), Journal of Ethno pharmacology, Volume 84, Issues 2-3, Pages 289-298.
- 46. Zaman and khan. (1970).hundrend drug plants of west Pakistan. Medicinal plants branch Pakistan Forest Institute Peshawar.pp.5-8.
- 47. Kala CP (2000). Status and conservation of rare and endangered medicinal plants in the Indian Trans-Himalaya. Biological Conservation, 93:371-379
- 48. Kala CP (2005). Indigenous uses, population density and conservation of threatened medicinal plants in protected areas of the Indian Himalayas. Conservation Biology, 19: 368-378
- 49. Kala CP (2006). Medicinal plants of the high altitude cold desert in India: Diversity, distribution and traditional uses. International Journal of Biodiversity Science and Management, 2: 43–56