A Bibliometric Analysis and Visualisation of Research Trends in Nanomedicine

Divya Singhal

Department of BIOTECHNOLOGY, Chandigarh University, Mohali-140413, Punjab, India Email:divya.e9399@cumail.in

Abstract

Nanotechnology had been a breakthrough in material engineering and it opened Nanotechnology into the pharmaceutical and medical sectors. The bibliometric analysis had been conducted to understand the active authors, organizations, journals, and countries involved in the research domain of "Nanomedicine". All published articles related to "Nanomedicine" from "Scopus", were analyzed using the VOS viewer to develop analysis tables and visualization maps. This article had set the objective to consolidate the scientific literature regarding "Nanomedicine" and also to find out the trends related to the same. The most active journal in this research domain was the International Journal of Nanomedicine. The most active country was the United States of America. The leading organizations engaged in the research regarding Nanomedicine was Brigham and Women's Hospital of the United States of America. The most active authors who had made valuable contributions related to pacemaker batteries were Wang Y and Serhan C N.

Keywords:Nanomedicine,Material engineering,Bibliometric analysis, VOS viewer,

INTRODUCTION

Even though discussions regarding Nanotechnology had started in 1970, Nanomedicine is a relatively new branch of science [1]. Nanotechnology had been a breakthrough in material engineering[2]–[6] and it opened Nanotechnology into the pharmaceutical and medical sectors. The innovations of material engineering through Nanotechnologyare used in the development of Nanoparticles, Nanozymes, Nanosensors, Nano colloids, Nanoemulsions, Nano Capsules, and Nanopharmaceuticals. The new and smart treatment is possible through the development of Nanostructures and medicines by manipulating atoms and molecules. The major applications of Nanomedicines are in detection, diagnostics, monitoring, and therapeutics [7][8].

Nanomedicine has been defined as the monitoring, repair, construction, and control of human biological systems at the molecular level using engineered Nanodevices and nanostructures [9]. The application of Nanotechnology for screening, diagnosis, and treatment is collectively known as "Nanomedicine". Nanomedicines are more personalized in nature and a blend of refined concepts of molecular medicine, integrating genomics and proteomics. Generally, the application of Nanomedicine can be classified into three categories of analytical/diagnostic tools, drug delivery, and regenerative medicine [9][10][11]. Nanotechnology is used in, antibacterial treatments, wound treatment, cell repair through Nanorobots, and many more. Similarly, Nanotechnology for heart diseases[12]; Nanotechnology for cancer treatment by using Nanoparticles for drug delivery system[13][12]; The developments in Nanomedicinehelp treat theneurodegenerative diseases like Parkinson's disease and Alzheimer's disease. Similarly, Nanotechnology and Nanomedicines are applied in operative

dentistry, in ophthalmology, in surgery, tissue engineering, antibiotic resistance and immune responses [14].

The major challenges associated with the development of Nanomedicine are related to controlling the manufacturing process by strictly ensuring quality and safety. Biocompatibility and Nano toxicological effects should also be considered while developing Nanomedicines[15]. There is a strong association between Nanotechnology, Nanomedicines, and Nanotoxicology[16].

This bibliometric analysis will be a useful platform for future researchers by realizing the top researchers, organizations, and countries involved in research regarding Nanomedicines. This article is arranged into four sections. The first section is the introduction, followed by the discussion of the methodology by which the research was conducted. The third section deals with results and discussion. The fourth section deals with the conclusion. The following research objectives and research questions were framed for conducting bibliometric analysis systematically.

- 1.1 Research Objectives
 - a) To consolidate the literature regarding Nanomedicine
 - b) To find out the trends related to research in Nanomedicine
- **1.2 Research Questions**
 - a) Who are the active researchers working on Nanomedicine?
 - b) Which are the main organizations and countries working on Nanomedicine?
 - c) Which are the main journals related to Nanomedicine?

RESEARCH METHODOLOGY

Scopus files had been used for this article. For the article selection, the Boolean used was TITLE (Nanomedicine)on 17/01/2021. All the tables in this paper were created by using Microsoft Excel and VOS Viewer. Grammarly was used for spelling and grammar checks. Mendeley was used for article review and citation. This paper had been inspired by bibliometric analysis in its presentation style, analysis, and methodology from the works [17]–[23].

RESULTS AND DISCUSSION

1.1 Results

This first round of search produced an outcome of 165 documents, insevenlanguages, out of which 150 documents were in English. The classification of document categories is shown in Figure 1. For improving the quality of the analysis, we had selected only the peer-reviewed articles and all other documents had not been considered. Thus after using filters "Article" and "English" the second round search produced an outcome of 50 English articles (both open access and others) andhad been used to conduct bibliometric analysis and visualization using VOS Viewer. The English research articles in this domain since 2006 had been shown in Figure 2.

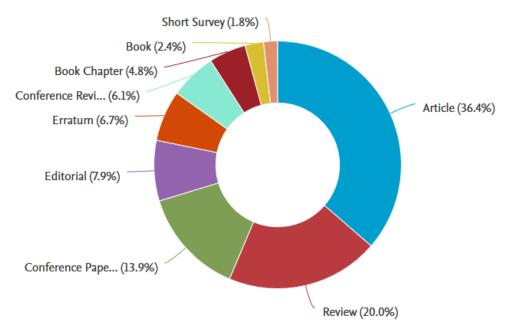


Figure 1: Classification of the documents on "Nanomedicine", Source: www.scopus.com

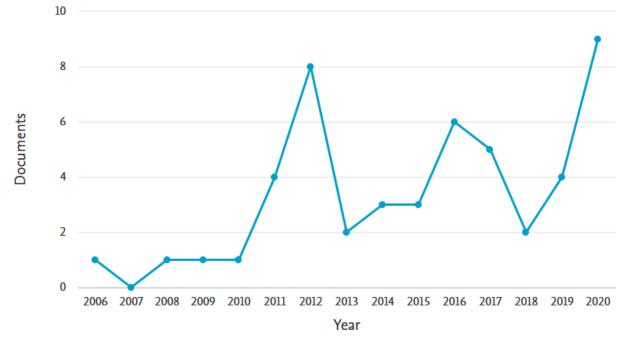


Figure 2: Period wise publication of articles, Source: <u>WWW.scopus.com</u>

Co-authorship analysis of top authors had been shown in figure 3. For a better presentation of the analysis, the parameters used were the minimum number of documents of an author as twoand the minimum number of citations of authors as one. This combination plotted the map of10 authors, in four clusters. The overlay visualization map of co-authorship analysis plotted in Figure 3, points out the major researchers with their strong co-authorship linkages and clusters involved.

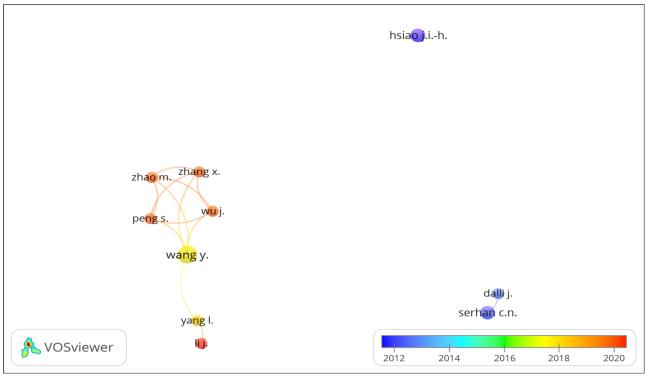


Figure 3: Co-authorship analysis on basis of authors

The citation analysis of top authors had been shown in table 1, along with co-authorship links.For the citation analysis, the parameters used were the minimum number of documents of an author as one and the minimum citations of an author as one.

Description	Authors	Documents	Citations	Average	Link
				citations	strength
				per	
				documents	
Authors with the					
highest publication					
and co-authorship					
links	Wang Y	5	73	14.6	22
Authors with the					
highest citations	Serhan C.N	3	251	83.6	14

In Co-occurrence analysis, we had used all keyword analyses, by keeping the minimum number of occurrences of a keyword as5. This combination plotted the map of 28thresholds, in three clusters. The overlay visualization of co-occurrence analysis of keywords has been shown in Figure 4.

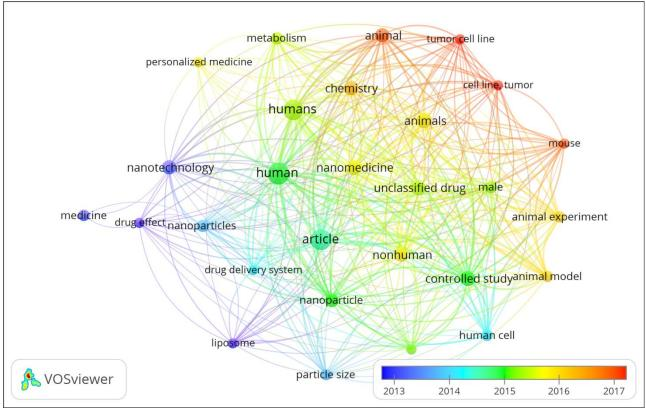


Figure 4: Co-occurrence analysis on basis of all keywords

The leading organizations engaged in research on "Nanomedicine" had been found out by the volume of publications and citation analysis, the parameters used are the minimum number of documents of an organization as one and the minimum number of citations of organizations as one. The leading organization in the research regarding "Nanomedicine", with the highest number of publications and citations,was the Brigham and Women's Hospitalof the United States of America. (Refer to table 2).

Organizations	Country	Documents	Citations	Average Citations per document
Brigham and Women's Hospital	United States of America	3	251	83.6

Table 2: Highlights of the most active organization

Co-authorship analysis of the countries engaged in the research on "Nanomedicine" had been shown in Figure 5. The overlay visualization map of co-authorship analysis plotted in Figure 5, points out the main countries with their strong co-authorship linkages and clusters involved.

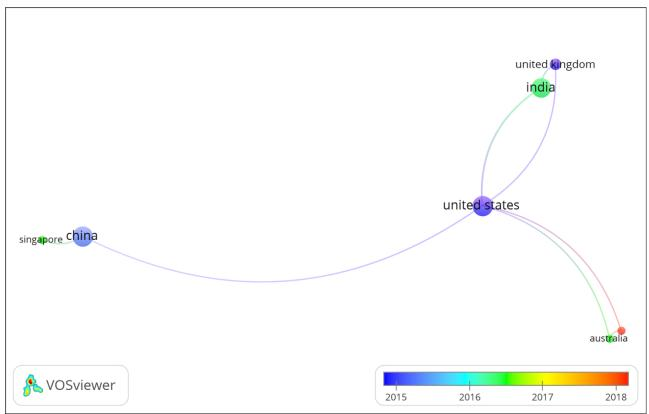


Figure 5: Co-authorship analysis on basis of countries

The citation analysis of top countries had been shown in table 3, along with co-authorship links. For the citation analysis, the parameters used were the minimum number of documents of acountry as one and the minimum citations of the country as one.

Table 5. Highlights of Active Countries				
Description	Country	Documents	Citations	Link strength
The country with the				
highest publication,				
citations, and co-	United States of			
authorship links	America	12	331	9

Table 3: Highlights	of Active Countries
---------------------	---------------------

The most active country in this research domain was the United States of America, with the highest number of publications, and citations.

Link analysis and citation analysis were used to identify the most active journal in this research domain. We have taken the parameters of the minimum number of documents of a journal as one and the minimum number of citations of a journal as one for the link analysis and citation analysis. Highlights of the most active and relevant journals related to "Nanomedicine" are shown in table 4. Table 4shows the journal activity of this research domain through parameters of publication volume, citations, and co-authorship linkages.

Table 4. Analysis of journal activity				
Description	Journal details	Documents	Citations	Average citations per
				documents
Journal with the highest	International Journal			
publications, and co-	of Nanomedicine	4	25	6.25

authorship links		

From the above discussion regarding the bibliometric patterns in the research regarding Nanomedicine, this research had observed a gradual increase in research interest regarding Nanomedicinefrom the starting of the millennium and the momentum is going on positively. This points out the relevance and potential of this research domain (Refer to Figure 2). The most active authors in this research domainwere Wang Y and Serhan C Nwith the highest publication, citation, and co-authorship links(Refer to table 1). The overlay analysis of top countries researching pacemaker battery indicates that the United States of America was the leading countriesrelating to the highest number publications, citations, and co-authorship links(Refer to figure 5). The top journal of this research domain was identified as the International Journal of Nanomedicine. From these wide sources of information, researchers can focus on top journals where they can identify the most relevant and highly cited articles regarding Nanomedicine.

CONCLUSION

Nanomedicinewas an interesting research domain and the most active journal related to this research domain was the International Journal of Nanomedicine. The most active countrywas the United States of America. The leading organizations engaged in the research regarding Nanomedicine was Brigham and Women's Hospital of the United States of America. The most active authors who had made valuable contributions related topacemaker batterieswere Wang Y and Serhan C N. This research domain offers a new avenue for researchers and future research can be on innovations in Nanomedicine.

REFERENCES

, and GreatBatchInc

- [1] D. Astruc, "Introduction to Nanomedicine," *Molecules*, vol. 21, p. 4, 2015.
- [2] S. Kumar, M. Kumar, and A. Handa, "Combating hot corrosion of boiler tubes A study," *Eng. Fail. Anal.*, vol. 94, pp. 379–395, Dec. 2018.
- [3] A. Gupta, D. Singh, and M. Kaur, "An efficient image encryption using non-dominated sorting genetic algorithm-III based 4-D chaotic maps Image encryption," *J. Ambient Intell. Humaniz. Comput.*, vol. 11, no. 3, SI, pp. 1309–1324, Mar. 2020.
- [4] R. Chaudhary, A. Jindal, G. S. Aujla, N. Kumar, A. K. Des, and N. Saxena, "LSCSH: Lattice-Based Secure Cryptosystem for Smart Healthcare in Smart Cities Environment," *IEEE Commun. Mag.*, vol. 56, no. 4, pp. 24–32, Apr. 2018.
- [5] P. Gairola, S. P. Gairola, V. Kumar, K. Singh, and S. K. Dhawan, "Barium ferrite and graphite integrated with polyaniline as effective shield against electromagnetic interference," *Synth. Met.*, vol. 221, pp. 326–331, 2016.
- [6] K. M. Batoo *et al.*, "Structural, morphological and electrical properties of Cd2+doped MgFe2-xO4 ferrite nanoparticles," *J. Alloys Compd.*, vol. 726, pp. 179–186, 2017.
- [7] M. Idrees, "ROLE OF NANOTECHNOLOGY IN MEDICAL SCIENCES: A REVIEW," *Int. J. Innov. Drug Discov.*, vol. 5, no. 1, pp. 14–24, 2015.
- [8] Logothetidis S, "Nanotechnology in Medicine : The Medicine of Tomorrow and Nanomedicine," *Hippokratia*, vol. 10, no. 1, pp. 7–21, 2006.
- [9] S. K. Sahoo, "Applications of Nanomedicine," *Asia Pacific Biotech News*, vol. 9, no. 20, pp. 1048–1050, 2005.
- [10] H. Boulaiz, P. J. Alvarez, A. Ramirez, J. A. Marchal, J. Prados, and F. Rodrí, "Nanomedicine: Application Areas and Development Prospects," *Int. J. Mol. Sci.*, vol.

12, pp. 3303–3321, 2011.

- [11] K. E. Ibrahim, A. O. Bakhiet, A. Khan, and H. A. Khan, "Recent Trends in Biomedical Applications of Nanomaterials," *Biosci. Biotechnol. Res. Asia*, vol. 15, no. June, pp. 235– 243, 2018.
- [12] UnderstandingNano, "Nanotechnology in Medicine Nanoparticles in Medicine," *UnderstandingNano*, 2021. .
- [13] D. J. Patel, P. A. Mistri, and J. J. Prajapati, "Treatment of cancer by using Nanoparticles as a Drug Delivery," *Int. J. Drug Dev. Res.*, vol. 4, no. 1, pp. 14–27, 2012.
- [14] A. Nikalje, "Nanotechnology and its Applications in Medicine," Med. Chem. (Los. Angeles)., vol. 5, no. 2, p. 5:081-089., 2015.
- [15] S. Soares, J. Sousa, A. Pais, and C. Vitorino, "Nanomedicine: Principles, Properties, and Regulatory Issues," *Front. Chem.*, vol. 6, p. 360, 2018.
- [16] Oberdorster G, "Safety assessment for nanotechnology and nanomedicine : concepts of nanotoxicology," J. Intern. Med., vol. 267, pp. 89–105, 2009.
- [17] I. Shahid *et al.*, "Characteristics of highly cited articles in heart failure: A bibliometric analysis," *Future Cardiol.*, vol. 16, no. 3, pp. 189–197, 2020.
- [18] L. Rodríguez-Padial *et al.*, "Trends and Bibliometric Impact of Research Grants of the Spanish Society of Cardiology/Spanish Heart Foundation (2007-2012) [Evolución e impacto bibliométrico de las becas de la Sociedad Española de Cardiología/Fundación Española del Corazón en el periodo 2007-2012]," *Rev. Esp. Cardiol.*, vol. 72, no. 12, pp. 1012–1019, 2019.
- [19] B. X. Tran *et al.*, "The current research landscape of the application of artificial intelligence in managing cerebrovascular and heart diseases: A bibliometric and content analysis," *Int. J. Environ. Res. Public Health*, vol. 16, no. 15, 2019.
- [20] S. Ullah, S. U. Jan, H. U. Rehman, N. I. Butt, M. A. Rauf, and S. Shah, "Publication trends of Pakistan Heart Journal: A bibliometric study," *Libr. Philos. Pract.*, vol. 2019, 2019.
- [21] A. A. Kolkailah *et al.*, "Bibliometric Analysis of the Top 100 Most Cited Articles in the First 50 Years of Heart Transplantation," *Am. J. Cardiol.*, vol. 123, no. 1, pp. 175–186, 2019.
- [22] J. Liao *et al.*, "The most cited articles in coronary heart disease: A bibliometric analysis between 1970 and 2015," *Int. J. Cardiol.*, vol. 222, pp. 1049–1052, 2016.
- [23] T. Farhat *et al.*, "Research in congenital heart disease: A comparative bibliometric analysis between developing and developed countries," *Pediatr. Cardiol.*, vol. 34, no. 2, pp. 375–382, 2013.